



BOC-PRUDENTIAL EASY-CHOICE MANDATORY PROVIDENT FUND SCHEME

FORM GUIDE





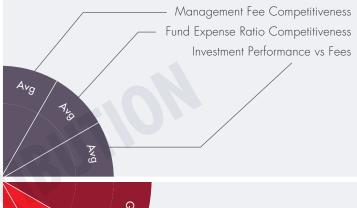
BRONZE RATING

A fair value for money MPF scheme that is well regarded across only some key assessment criteria


INVESTMENT











ADMINISTRATION

Excellent - Top 25%

Good - Top 50%

Excellent

Avg - Top 75%

SCHEME SUMMARY

The BOC-Prudential Easy-Choice Mandatory Provident Fund Scheme is Bronze rated. Bronze rated MPF schemes offer members <u>fair value</u> for money and are generally well regarded across only **<u>some</u>** key assessment criteria. The Scheme Sponsor is the same sponsor of My Choice Mandatory Provident Fund Scheme; a 2020 Gold rated scheme.

SCHEME FACTS

BOCI-Prudential Trustee Limited

69,452.16

13 Dec 2000

BOCI-Prudential Trustee Limited

Governance

Administration Efficiency

Use of Technology

Scheme Website www.bocpt.com

2929 3030

Member Complaint Hotline 2290 1355





BOC-PRUDENTIAL EASY-CHOICE MANDATORY PROVIDENT FUND SCHEME - AVAILABLE FUND CHOICES²





EQUITY FUND (HK & CHINA)

BOC-Prudential China Equity Fund

BOC-Prudential Hong Kong Equity Fund BOC-Prudential CSI HK 100 Tracker Fund

EQUITY FUND (ASIA)

BOC-Prudential Asia Equity Fund

BOC-Prudential Japan Equity Fund

EQUITY FUND (GLOBAL)

M BOC-Prudential Global Equity Fund

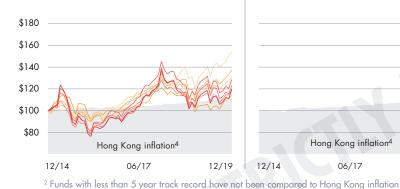
EQUITY FUND (REGIONAL EX ASIA)

BOC-Prudential European Index Tracking Fund

BOC-Prudential North America Index Tracking Fund

MIXED ASSET FUND (81-100% EQUITY)³

BOC-Prudential Growth Fund





DEFAULT INVESTMENT STRATEGY FUND

BOC-Prudential Core Accumulation Fund

Hong Kong inflation4



MIXED ASSET FUND (41-60% EQUITY)3

Hong Kong inflation4

06/17

BOC-Prudential Balanced Fund





MIXED ASSET FUND (21-40% EQUITY)3

BOC-Prudential Stable Fund

DEFAULT INVESTMENT STRATEGY FUND

BOC-Prudential Age 65 Plus Fund

BOND FUND

BOC-Prudential Bond Fund

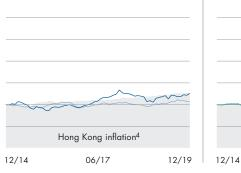


MONEY MARKET FUND (MPF CONSERVATIVE FUND)

BOC-Prudential MPF Conservative Fund

MONEY MARKET FUND (NON MPF CONSERVATIVE FUND)

BOC-Prudential MPF RMB & HKD Money Market Fund





³ Represents percentage of equity or equity like investment within the fund

INDUSTRY PERFORMANCE TABLE¹

This table shows year-to-date cumulaannualised returns of the MPFR Equity Fund (HK & China), Mixed Asset Funds 81-100, 61-80, 41-60 & 21-40 Consumer Price Index (CPI).

FYTD	1 Year	3 Years	5 Years	10 Years
13.77	13.77	11.12	5.24	4.03
16.81	16.81	9.15	5.07	5.11
14.18	14.18	7.87	4.26	4.43
11.46	11.46	6.31	3.37	3.42
8.70	8.70	4.79	2.29	2.36
2.86	2.86	2.38	2.12	3.20
	13.77 16.81 14.18 11.46 8.70	13.77 13.77 16.81 16.81 14.18 14.18 11.46 11.46 8.70 8.70	13.77 13.77 11.12 16.81 16.81 9.15 14.18 14.18 7.87 11.46 11.46 6.31 8.70 8.70 4.79	13.77 13.77 11.12 5.24 16.81 16.81 9.15 5.07 14.18 14.18 7.87 4.26 11.46 11.46 6.31 3.37 8.70 8.70 4.79 2.29

12/19

12/14

¹As at 31 December 2019

12/14

⁴Hona Kona inflation = Consumer Price Index (CPI)

DO YOU NEED ADVICE?

mpf@f-p.hk

12/19

FURTHER INFORMATION

For ratings methodology: www.mpfratings.com.hk/ratings-methodology

For awards methodology: www.mpfratings.com.hk/awards-methodology www.mpfratings.com.hk

